

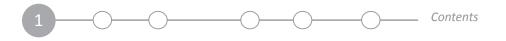
# **CENTRE FOR FINANCIAL LITERACY**

# **Financial Literacy**

Budgeting







**ACTIVITY SHEET 3-1** 

Module 3 - Budgeting

The 'B' word – budget

Γ

What do you think about when you hear the word "budget'?

What words or feelings come to mind?

Write down any other ideas the group came up with, especially ideas that fit your situation.

What is a budget?	Why budget?
A way to keep track of your money	Be more aware of what you spend your money on
<ul> <li>A summary of income (how much money comes in) and expenses (how much money goes out) over a certain period of time</li> </ul>	<ul> <li>Find areas where you can spend less and save money</li> <li>Take control of your finances and feel more</li> </ul>
<ul> <li>A tool that tells you how much money you have, how much you need and what you spend your money on</li> <li>A plan to help you manage your money and plan for the future.</li> </ul>	confident
	Pay bills on time and avoid late fees
	Reduce your stress around money
	Reduce or pay off your debt
	<ul> <li>Save for medium and long-term goals (such as a vacation, paying for school, buying a house, retirement)</li> </ul>
	<ul> <li>Have more money to spend on the things that are important to you!</li> </ul>

Т



#### **ACTIVITY SHEET 3-2**

#### **Income sources**

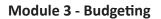
- Paycheque—weekly, bi-weekly or semi-monthly
- Self-employed business income
- □ Home-based business sales of home-made products or services
- □ Tips
- Sales commissions
- □ Bonuses
- Income from rental properties
- Income support from relatives
- □ Social assistance benefits
- Disability benefits
- Canada Child Tax Benefit and National Child Benefit Supplement
- Universal Child Tax Credit
- □ Child support
- □ GST or HST rebates
- Scholarships and bursaries
- Student loans
- □ Canada Pension Plan (CPP) or Quebec Pension Plan benefits (QPP)
- Old Age Security Benefits (OAS)
- □ Guaranteed Income Supplement (GIS)
- Private pension benefits
- □ Withdrawals from Registered Retired Savings Plans (RRSP)
- Earnings on savings and investments
- □ Inheritances
- □ Can you think of anything else?



# **Expense categories**

Brainstorm and record examples of expenses from each category. Decide which expenses are fixed (f) and which are variable (v):

Housing:	Transportation:
Living expenses:	Personal expenses:





**ACTIVITY SHEET 3-4** 

#### **Budgeting scenarios**

Using the Monthly Budget Worksheet, put together a budget for the person in your scenario. Feel free to make up more details. You can also change or add categories to the budget to match your person's situation.

#### Your goals for this process:

- Income and expenses should balance (be equal) or there should be money left over
- Budget must remain realistic
- If you cannot make a realistic, balanced budget, talk about the options for changing your person's situation.

Scenario 1: Gina	Scenario 2: Mike
Single mother of 1 child, 5 years old	Single guy, smoker
On social assistance	Makes minimum wage, works full-time
Other details:	Other details:
Savings Goal: Save for child's education	Savings Goal: A car

Scenario 3: Natalie and Mohammed	Scenario 4: Juan
Married couple, 2 small children ages 3 and 4	Single male
One full time (40 hrs/wk) income of \$20/hour	Lives on disability income support
Other details:	Needs transportation to get to appointments
Goal: Pay off credit card debt of \$5,000	Savings Goal: A "rainy day" emergency fund

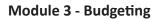
# **ACTIVITY SHEET 3-5**

Contents

# Monthly budget worksheet

INCOME			
Net income from wages (after deductions)	\$	Other income:	\$
Self-employment income	\$	Other income:	\$
Government benefits	\$		
TOTAL MONTHLY INCOME:	\$	(A)	
EXPENSES			
Housing expenses		Transportation expenses	
Rent or mortgage	\$	Car	\$
Heat	\$	Gas	\$
Hydro	\$	Parking	\$
Cable and Internet	\$	Public transit	\$
Telephone and cell phone	\$	Taxicabs	\$
Other:	\$	Other:	\$
Living expenses		Personal expenses	
Food	\$	Recreation and entertainment	\$
Clothing and laundry	\$	Eating out	\$
Childcare	\$	Cigarettes and alcohol	\$
Loan payment	\$	Personal grooming (clothes, hair)	\$
Credit card payments	\$	Magazines and newspapers	\$
Prescription drugs	\$	Gifts and donations	\$
Pets	\$	Vacation and travel	\$
Other:	\$	Additional saving goal	\$
TOTAL MONTHLY EXPENSES	\$	(B)	\$
OVERALL BALANCE			
Total Monthly Income (A)		\$	
Subtract Total Monthly Expenses (B)		\$	
= (-) Overspending or (+) Saving		\$	

3



**ACTIVITY SHEET 3-6** 

Contents

#### Making your own budget

#### Step 1 - Get ready.

Gather all of the papers you need, including:

- Pay stubs
- Stubs from government cheques or direct deposit notices
- Receipts
- Bills
- Bank and credit card statements
- Loan documents.

#### Step 2 - Income

List all your sources of income in a month. Put down how much you get from each source in a month. Add them up. This is your Total Monthly Income.

#### Step 3 - Expenses

List all your expense categories. Fill in the amounts for the fixed expenses first. These are likely listed on a bill or do not change each month. Next, do your best to estimate how much you spend in each of your variable categories.

**Seasonal spending:** Includes things like yearly insurance costs, back-to-school clothes for the kids, or holiday gift buying. Divide the total yearly cost by 12 to get an average monthly amount. Include that as a fixed expense in your monthly budget. **Example:** You get a bill each year for \$800 in car insurance. Divide \$800 by 12. You get \$66.67. That is your fixed monthly cost for car insurance.

**Pay yourself first:** If you want to save towards a goal, take the total cost of your goal and divide it by the number of months you want to save up for it. Include that as a fixed expense in your budget. **Example:** In a year and a half, you plan to buy a new computer. It will cost \$1000. Divide \$1000 by 18 months. You get \$55.56. That is your fixed monthly savings cost for your goal.

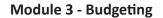
**Savings tip:** You can transfer the amounts for seasonal costs and savings goals out of your spending account into separate savings accounts. If you do that each month, the money builds up. It will be there for you to spend when you need it.

#### Step 4 - Do the math

Add up your Total Monthly Expenses. Subtract this amount from your Total Monthly Income. Do you have money left over? Or are you spending more than you earn?

#### Step 5 - Revise your budget

If your expenses are greater than your income, think honestly and realistically. Where can you cut back on expenses? Where can you increase your income? Should you change your savings goals?



#### **Budgeting strategies**

**The worksheet budget:** This is the type of budget we've worked with in this module. It is a written budget, usually one or two pages. You can write this kind of budget by hand, or type it up on a computer spreadsheet. These budgets are flexible. You can edit and update them anytime as things change in your life.

**Online or Apps:** There are many websites that offer online budgets. With online budgets, the categories are usually set for you. This makes things easier, but you may find the categories do not quite fit your situation. The Financial Consumer Agency of Canada (FCAC) has an online budget worksheet at: http://www.fcac-acfc.gc.ca/eng/publications/tipsheets/tsbudget-eng.asp#LearningBudget

**Envelopes or jars:** If worksheets don't work for you, there are many other creative ways to budget. You can figure out how much of your budget is for fixed and variable spending. Set the fixed money aside to pay those costs. Then divide the variable spending amounts, using labelled envelopes or jars to store the money you need for each category. You spend from the envelope or jar. When the money is gone, you stop spending.

**Calendar:** A calendar can be a good way to keep track of the money coming in and out. Write down dates you get paid, due dates and amounts for bills, as well as weekly expenses, such as groceries or entertainment.

**HANDOUT 3-8** 

**Budgeting tips** 

**Remember your goals.** Write them down. Put them where you can see them often and easily. Tack a list on the fridge. Or put a copy in your wallet next to your cash.

**Be realistic.** Connect your spending to your values. You need to be realistic about what you can live without and what you can't. This will help you find ways to spend less and to save.

**Make it simple.** If your budget is too complex, you are less likely to stick to it. Use a system that is simple and easy to maintain.

**Keep a record**. Choose the best way for you to keep track of your spending. Your record might be in a little notebook or on the computer. Some people put money for certain things in little envelopes or jars. The important thing is that it works for you.

**Stay organized.** You need to know where your financial records are and review them regularly. This saves time and reduces stress. You can keep all your financial documents in a binder or a set of folders. Organize the binder or folders by item (for instance, bills, credit card statements, tax documents). Update your record system each year.

**Use your bank to help you manage your money.** At the bank, you should have a working account for paying your bills and taking out money. Open a savings account for your savings goals. If you get a regular income, set up your account so that it automatically transfers some money to your savings account each time you get paid. Remember, *pay yourself first*.

**Include debt and savings in your budget.** Use your monthly budget to reduce debt and increase savings. Otherwise, debt can grow out of control, while savings disappear.

**Paycheque plan**. Plan your bill paying for when you get paid, so that you know which paycheque will cover what expense.

**Plan for change.** Our expenses change. Our income changes. Our goals change. That is why you should review your budget regularly.

**Be patient.** The first few weeks of using a budget to guide your spending are often the hardest. Old habits can be hard to break and new ones hard to make. As time passes, you will grow more comfortable working with your budget.

**Look for support.** If you find you are getting off track, share your budget with someone you trust. Ask them to help you review your progress each month. To stay motivated, read about people who are in control of their money and meeting their goals.

Contents

HANDOUT 3-9

#### Financial record keeping

Here are some important papers and records. You should keep them in a safe place and organize them so that you can find what you need. The chart shows their "shelf life" – how long you should keep them.

**Remember:** For safety, shred or destroy important papers before you throw them away.

Papers	Shelf life
Pay stubs	After receiving your T4 and paying your taxes for that year
Birth certificates and other ID	Keep for life
Social insurance card	Keep for life
Monthly bills with confirmation of payment	Keep for at least one year
Receipts for major purchases	Keep until past return date or warranty date
Warranties and guarantees for items you buy	Keep until the warranty expires
Medical receipts	Keep for at least a year. You may be able to use them for your tax return
Bankbooks and statements	Keep for at least a year
Unused cheques or copies of cancelled cheques	One year or six years if used as receipts for tax purposes
Investment papers and statements	Keep for as long as you own the investment
Credit card statements	Keep minimum one year or seven if used as a record of expenses for tax purposes
Leases (lease to buy), loan and mortgage papers	Keep until paid off. Keep the receipt of final payment
Tax returns, notices of assessment, tax-related receipts	Keep for six years
Insurance papers	Keep for the life of the insurance policy
Final will and testament	Keep for life

# **ACTIVITY SHEET 3-10**

# **Goal setting**

Take a few minutes to reflect on how this workshop relates to your life. Set one or two SMART goals for your personal budgeting and financial record-keeping.

#### Example:

Goal: Create and use a budget system	When?	
<ul> <li>Tasks:</li> <li>Add up my total income and subtract my total fixed expenses to figure out what I have left to spend each month</li> <li>Give myself a weekly spending allowance and only spend cash</li> </ul>	End of this week Weekly	
1. Goal:		
Tasks:	When?	
2. Goal:		
Tasks:	When?	

#### **Resources: Money management websites**

#### Financial Consumer Agency of Canada (FCAC) - http://www.fcac-acfc.gc.ca

This is a financial education and consumer regulation site. Navigate to find their budgeting calculator to see if you have a realistic budget or to check out their tips on making a budget and sticking to it. There are also resources about budgeting in Your Financial Toolkit.

#### Industry Canada – Office of Consumer Affairs (OAC) - http://www.ic.gc.ca/eic/site/oca-bc.nsf/eng/home

This site has some budgeting basics as well as a great expenses calculator.

**Investor Education Fund** - http://www.getsmarteraboutmoney.ca/en/Pages/default.aspx

Check out IEF for a range of topics, including budgeting. They have videos and calculators to explore as well as a yearly budget template.

#### The Stop – Do the Math - http://dothemath.thestop.org

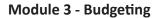
Orient yourself to what it is like to live on a low-income, compare your monthly budget to the real-life earnings of low-income people in Ontario.

#### **SPENT** - http://playspent.org

Another tool to see what it is like to live below the poverty line and to have to make difficult decisions involving finances. An impactful exercise that simulates surviving on a tight budget.

My Money, My Choices - http://mymoneymychoices.com

An interesting and free tool that brings people together to help motivate them to get on track financially. Created by the no-nonsense Gail Vaz-Oxlade.





#### Glossary

Balanced budget: A budget in which income and expenses are equal

**Budget:** An estimate of the income and expenses of a person, a family or an organization, over a certain period of time

**Canada Pension Plan (CPP):** Canada's government pension system. You pay a portion of your earnings to a fund that gives you income when you retire or become permanently disabled.

Deficit: The amount by which you're spending exceeds your income (opposite of surplus)

**Employment insurance (EI):** A Canadian government system. You pay a percentage of your earnings to a fund that provides income for a limited time if you lose your job.

Expense: Money you pay; costs

Fixed expenses: Expenses that do not change much from month to month, such as rent and utilities

**Fixed income:** An income that comes from sources such as social assistance, provincial disability or pension income

Gross income: The amount of money you have earned before any deductions (such as EI or CPP)

Lifestyle: A way or style of living; your normal habits, pastimes, attitudes, standard of living, and so on

Net income: Gross income minus the deductions; the amount of money you take home ("take-home pay")

**Priority:** Something that is more important than other things

Receipt: A printed statement showing things you bought and the price you paid for them

Savings: Money you have not spent or that you set aside for a special purpose

Surplus: The amount by which your income exceeds your spending (opposite of deficit)

Variable expenses: Expenses that can change from month to month, such as food and entertainment